

#### **MARKET REPORT**

Index	VN-Index	VN30-Index	HN-Index
11/09/2013	476,40	531,91	60,19
Change (%)	0,39%	0,32%	0,25%
Millions 100			520
75 -		~~	- 510
	~~/	ı\	500
50	<b>,</b> ~	IIIIı∖∖∖I	490
25 -	للمانية	1111111111111111	480
		<u> </u>	- 470
0   •,•,•,• 25/07 0	1/08 08/08 15	5/08 22/08 29/08	06/09

Liquidity	нѕх	VN30	HNX
Deal Volume (share)	30.633.750	12.175.670	12.342.849
Total Volume (share)	32.168.550	12.465.670	3.397.399
Deal Value (VND bn)	483,82	289,76	83,99
Total Value (VND bn)	543,69	326,01	106,20

Deal volume (mil shares)



Foreign Activity	HSX	VN30	HNX
Foreign Buy (VND bn)	126,36	104,89	4,70
Foreign Sell (VND bn)	85,08	58,53	2,42
Foreign Net (VND bn)	41,28	46,37	2,28



#### **SUMMARY:**

- ☐ Foreigners' trading supported bluechips.
- ☐ Buying & selling bad debts method has now been removed due to regulations.

**Continuing to recover today.** VNIndex increased by 0.39% to 476.40, VN30 gained by 0.32% to 531.91 and HNIndex also added 0.25% to 60.19.

**Liquidity went in opposite trend on both of those exchanges.** HSX bourse had approximately 30.6 million shares changed hands, worth of VND483.8 billion (+24%). HNX bourse had 12.3 million shares changed hands, worth of VND84 billion (-28.2%).

The market recorded a rally but it was not really solid trend. It was opened positively with good news on Syria but it cooled rapidly due to concerns of a bull trap. However, indices remained green at the end of this session. The market breadth was still good although the numbers of gainers decreased compared to that of the previous session. There were 108 gainers against 83 losers and 67 unchanged. Group of VN30 had HPG increased 1,000 dong to VND 32.700/ share (+3.15%), PPC up 2.5%, REE up 1.24%, etc. On the other hands, PVF decreased 6.78% to VND 5,500/share.

**HNXIndex went up but liquidity decreased.** Continuing to hold above the level of 60 but the liquidity of this exchange went down a lot when trading volume and value decreased 32% and 28% respectively. SHB was the most actively traded stock when it ranked the first in both trading volume and value.

#### **MARKET COMMENTARY**

**Foreigners' trading supported bluechips.** Markets attempted to keep green today though there is times when investors were afraid of bull-trap. According to our observation, markets may well be decreased if there was no support from foreigners' demand at the end of the trading session. This helped bluechips kept strong and supported VNIndex. However, short-term motivation from foreign investors did not express on HNX bourse when HNX' liquidity seriously deteriorated.

Although markets were supported by foreigners today but we remained our view that markets are lacking of positive motivation in the short run. Recent uptrend did not affirm much except it is easy to see that liquidity is weakening compared to the previous weeks. We think there could be two possibilities: (1) investors are waiting positive factors or (2) there may be large supply at higher prices. We expect more on the first possibility but we are in time that ETFs are restructuring their portfolios, their trading will cause interference to VNIndex and investors should be cautious about that.

#### **ECONOMIC NEWS**

Buying & selling bad debts method has now been removed due to regulations.

Recently, Vietnam Asset Management Company (VAMC) related news get warm again through some new circulars which was promulgated in order to establish basic ground for VAMC' activities, including:

- + Circular 19 on buying, selling and handling bad debts of VAMC; issuing, managing and paying special bonds.
  - Accordingly, par value of bonds which are issued by VAMC will be equal to the buying price of bad debts. In the case if bad debts were capital tie-up



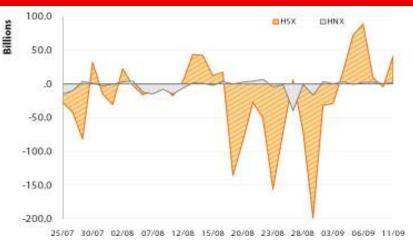
loans, par value for each bank will be matched to book value of principal after the deduction of allowances.

- Bank with NPL ratio over 3% must sell bad debts for VAMC, otherwise, SBV will take step to control.
- After buying bad debts, VAMC will conduct: (1) restructure debts and support borrowers or (2) sell bad debts through auction or competitive price offering. Besides, VAMC could sell bad debts which are bought by special bonds through negotiating or transferring to charter capital/equity at counterparts.
- + Circular 20 on refinancing based on special bonds of VAMC. This includes refinancing conditions, refinancing levels (limited to 70% par value of special bonds) and refinancing rates which are decided by SBV Governor based on monetary policy' goals from time to time. Refinancing period will be lower than 12 months and limited to remaining maturity of special bonds. Besides, circular also regulates refinancing or extension procedures, paying refinancing debts, responsibilities of relevant parties...
- + Circular 21 on operational network of commercial banks. In which, this is worthy to note that banks with NPL ratio over 3% will be prohibited to open new branches.

Circular 19 & 20 take effect from Sep 15, 2013 while circular 21 takes effect from Oct 23, 2013. As such, VAMC had more tools to complete their missions and the knot about buying & selling bad debts method has now been removed due to regulations. We think that before taking any actions to cooperate voluntarily with VAMC in handling their bad debts, banks will explore VAMC' capability at other banks with high NPL ratio (compulsory to sell debts for VAMC).



#### **FOREIGNERS TRADING**



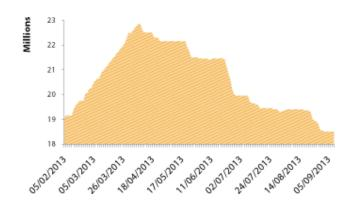
Foreigners' activity was improved to good way with net bought value about VND 41 billion on HSX and VND 2.2 billion on HNX. The top buying-selling stocks were DPM (+VND13.5 billion), VIC (+VND9.3 billion), HPG (+VND8.77 billion) and DPR (-VND11.73 billion.

VNM ETF is currently trading at premium of 1.3%, on the other hand, FTSE ETF is discounted about -0.21%. Number of outstanding shares of both ETFs remained unchanged compared to the previous session.

## **ETFs VIEW**

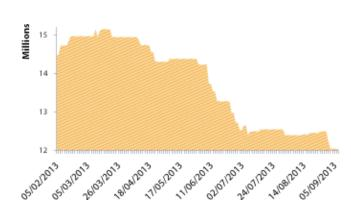
#### **Market Vector Vietnam ETF**

#### **Shares Out**

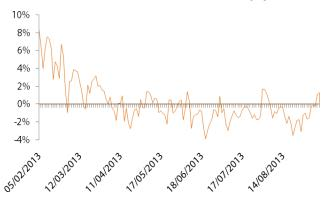


# FTSE Vietnam ETF

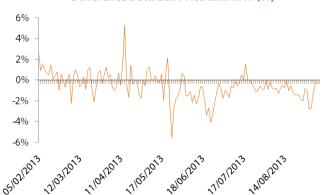
Shares Out







**Difference between Price and NAV (%)** 



90% 100%

**■** > 3%

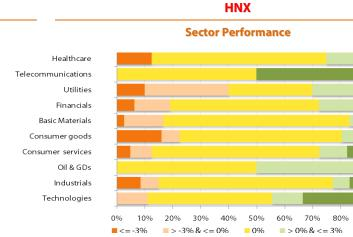
# **DAILY UPDATES**



## **MARKET SUMMARY**

# Sector Performance 100% 90% 80% 70% 60% 50% 40% 30% 20% 10% 0%

■<=-2% ■>-2% &<0% ■>0% 8<=2% ■>2%



Top 05 Gainers/Losers									
Ticker	Price	(+) %	±% (T-10)	Ticker	Price	(+) %	±% (T-10)		
VTF	15,6	6,85%	-2,50%	HHS	28,5	-6,86%	14,92%		
GIL	22,2	6,73%	-15,27%	VCF	157	-6,55%	-7,65%		
NAV	6,5	6,56%	8,33%	КНА	13,3	-6,34%	5,56%		
TTP	24,5	6,52%	-2,00%	ВМІ	10,5	-6,25%	-8,70%		
SVT	8,9	5,95%	17,11%	TDW	16,9	-6,11%	-0,59%		

Top 05 Gainers/Losers								
Ticker	Ticker Price (+) %		±% (T-10) Ticker I		Price	(+) %	±% (T-10)	
TPH	<b>TPH</b> 7,7 10,009		18,46% <b>PHH</b>		3,7	-9,76%	-15,91%	
VBH	17,6	10,00%	8,64%	YBC	7,4	-9,76%	-55,95%	
VE4	8,8	10,00%	0,00%	TV2	12,2	-9,63%	-2,40%	
FDT	40,8	9,97%	32,47%	QHD	7,8	-9,30%	-9,30%	
KTS	17,8	9,88%	22,76%	HBE	4,1	-8,89%	7,89%	

	Тор	05 Leading	Volume	/Value	
Ticker	Volume (1.000 share)	Weight (%)	Ticker	Volume (VND billion)	Weight (%)
HAR	1,80	5,5	REE	26,71	5,51
FLC	1,79	5,4	GAS	26,29	5,43
ITA	1,67	4,2	PPC	20,51	4,23
PVF	1,61	4,2	HPG	20,20	4,17
PVT	1,55	4,1	VNM	20,02	4,13

	Top 05 Leading Volume/Value										
Ticker	Volume (1.000 share)	Weight (%)	Ticker	Volume (VND billion)	Weight (%)						
SHB	4.043	32,75	SHB	25,68	30,58						
SCR	1.690	13,69	SCR	9,24	11,00						
PVX	1.448	11,73	NVB	9,23	11,00						
NVB	1.301	10,54	FIT	8,04	9,58						
FIT	519	4,20	PGS	7,31	8,70						

	Top net buy/sell value by Foreign (VND bn)											
Ticker	Buy Value	Sell Value	Net buy	Ticker	Buy Value	Sell Value	Net Sell					
DPM	13,52	-	13,52	DPR	-	11,73	(11,73)					
VIC	9,39	0,09	9,30	BVH	1,48	5,45	(3,96)					
HPG	8,81	0,04	8,77	PVD	0,27	2,69	(2,42)					
DRC	5,52	-	5,52	HVG	-	1,73	(1,73)					
MSN	4,65	0,09	4,56	CTG	0,33	1,99	(1,66)					

Top net buy/sell value by Foreign (VND bn)							
Ticker	Buy Value	Sell Value	Net buy	Ticker	Buy Value	Sell Value	Net Sell
PVS	1,36	-	1,36	ним	0,00	1,49	(1,49)
API	0,96	-	0,96	HUT	-	0,63	(0,63)
DBC	0,72	-	0,72	0,72 <b>SDT</b>	-	0,11	(0,11)
PVC	0,71	-	0,71	SD6	-	0,07	(0,07)
HAD	0,48	-	0,48	тст	-	0,05	(0,05)



## **CORPORATE ACTIONS**

Stock	Ex-right date	Record date	Event	Ratio	Year	Execute Date	Register Period	Transfer Period	Price
FIT	21/09/2013	23/09/2013	Stock payment	5%					
TNA	18/09/2013	20/09/2013	Cash payment	10%	1-2013	15/10/2013			
TH1	18/09/2013	20/09/2013	Cash payment	6%	2012	31/10/2013			
SFN	18/09/2013	20/09/2013	Cash payment	9%	2012 & 2013	09/10/2013			
HAG	18/09/2013	20/09/2013	Consulting shareholders in	writing					
DAE	18/09/2013	20/09/2013	Cash payment	9%	1-2013	09/10/2013			
D2D	18/09/2013	20/09/2013	Cash payment	10%	1-2013	04/10/2013			
CII	18/09/2013	20/09/2013	Cash payment	4%	2-2012	30/10/2013			
VNN	16/09/2013	18/09/2013	Consulting shareholders in	writing					
S55	16/09/2013	18/09/2013	Cash payment	20%	2012	30/09/2013			
DZM	14/09/2013	16/09/2013	Cash payment	5%	2011	30/09/2013			
SSC	13/09/2013	17/09/2013	Cash payment	10%	2-2012	07/10/2013			
HTL	13/09/2013	17/09/2013	Cash payment	5%	2013	27/09/2013			
GDT	13/09/2013	17/09/2013	Cash payment	10%	1-2013	03/10/2013			

Sources: HSX. HNX



## **INVESTMENT CERTIFICATION INFORMATION**

Dealing day	Fund Name	Subscription Fee (% of trading value)	Redemption Fee (% of trading value)	NAV per unit at valuation date	NAV per unit last valuation date	Change in NAV
03/09/2013	VFF	0.75%	0.75%	10,257	10,250	0.07%
06/09/2013	VFB	-	0.50%	9,960	9,942	0.18%
06/09/2013	VFA	1.00%	0.50%	7,101	7,090	0.16%

## **CONTACTS**

Head office: VietDragon Tower. 141 Nguyen Du. Dist. 1.

HCMC

Tel: +84 8 3930 2156/ 8 6299 2006

Fax: (84 8) 6291 7986

Research

Ho Thi Thanh Huyen

Tel: +84 8 6299 2006/ Ext: 339

huyen.htt@vdsc.com.vn

Doan Thi Thanh Truc

Tel: +84 8 6299 2006/ Ext: 314

truc.ntt@vdsc.com.vn

Sales & Brokerage

Nguyen Anh Tuan

Tel: +84 8 3930 2156/ Ext: 225

tuan.na@vdsc.com.vn

Le Vuong Hung

Tel: +84 8 3930 2156/ Ext: 201

hung.lv@vdsc.com.vn

Foreign & Institutional Sales & Brokerage

Dang Thi Lan Huong

Tel: +84 8 3930 2156/ Ext: 203

huong.dtl@vdsc.com.vn

Pham Phong Thanh

+84 8 3930 2156/ Ext: 219

thanh.pp@vdsc.com.vn



This report is prepared in order to provide information and analysis to clients of Rong Viet Securities only. It is and should not be construed as an offer to sell or a solicitation of an offer to purchase any securities. No consideration has been given to the investment objectives, financial situation or particular needs of any specific. The readers should be aware that Rong Viet Securities may have a conflict of interest that can compromise the objectivity this research. This research is to be viewed by investors only as a source of reference when making investments. Investors are to take full responsibility of their own decisions. VDSC shall not be liable for any loss, damages, cost or expense incurring or arising from the use or reliance, either full or partial, of the information in this publication.

The opinions expressed in this research report reflect only the analyst's personal views of the subject securities or matters; and no part of the research analyst's compensation was, is, or will be, directly or indirectly, related to the specific recommendations or opinions expressed in the report.

The information herein is compiled by or arrived at Rong Viet Securites from sources believed to be reliable. We, however, do not guarantee its accuracy or completeness. Opinions, estimations and projections expressed in this report are deemed valid up to the date of publication of this report and can be subject to change without notice.

This research report is copyrighted by Rong Viet Securities. All rights reserved. Therefore, copy, reproduction, republish or redistribution by any person or party for any purpose is strictly prohibited without the written permission of VDSC.